

A few words from our Administrative Team

EOG Tips Video

EOG With Gilas Password: CwuDPBD3

TEAM WORK MAKES THE DREAM WORK!!!!

Encourage your child to study, read, and do their homework

Establish a daily routine

Express high expectations but realistic

Attend after school activities

Have your child teach you what they learned that day at school

Research Says

Students whose parents are involved

- Earn higher grades and test scores
- Get promoted to the next grade level
- Attend school regularly
- Have better social skills
- Show improved behavior

Write down formulas and other brain dump information on your scratch paper when testing session begins.

$$C = 3.14 \times D$$

$$A = BH$$

READ EVERYTHING AND PAY CLOSE ATTENTION TO DETAILS.



READ THE QUESTIONS TWICE, WRITE DOWN THE **IMPORTANT** DETAILS, WORDS AND NUMBERS.

GO BACK



Answer easy questions first. If you get to a question that completely stumps you, flag that question and create a "go back to" box on your scrap paper and move on. When you finish your test, go back to the hard questions.



Do not become upset or distracted by difficult questions. No one is expected to get all the answers correct After a reasonable attempt at the questions, go on to other test items and then return to work on the difficult questions at the end of the test.









Use ALL of your time!!!!

When you complete the last item on the test, go back through the test to make sure you didn't skip any questions. Then spend the rest of the testing time rereading and reworking the hardest problems. Look for careless mistakes. Don't leave any questions blank! Even if you feel clueless, you have a 25% chance of guessing correctly!



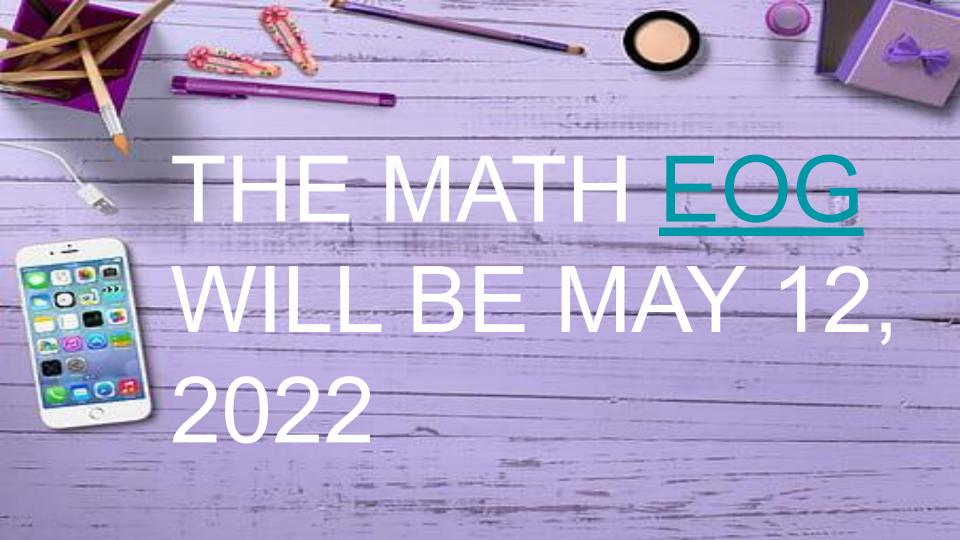


Trust your gut!

Your first answer is usually right. When you go back to reread or rework a problem, don't change your first answer unless you had made a careless mistake, your answer is not reasonable or you hadn't understood the question.

Keys to a Successful EOG







Mrs. T. Williams and Mrs. M. Caras